

#### Diversity of the faculty at the University of California Davis School of Medicine:

#### 2016-17 Annual Departmental Reports

#### Diversity in the academy: It's fundamental to the mission.

Diversity is fundamental to the defined mission of The University of California (UC) to serve the interests of the State of California, which requires access to the University and equal opportunity for all groups. However, the UC has faced tremendous challenges in recruiting, retaining and promoting a diverse faculty. There is an urgent need to improve on these efforts and outcomes in order for the University to satisfy its core mission to serve the interests of the State of California as described in the Regents Policy 4400:

http://regents.universityofcalifornia.edu/governance/policies/4400.html.

A critical aspect of the Regents Policy is the explicit recognition of:

"..the acute need to remove barriers to the recruitment, retention, and advancement of talented students, faculty, and staff from historically excluded populations who are currently underrepresented."

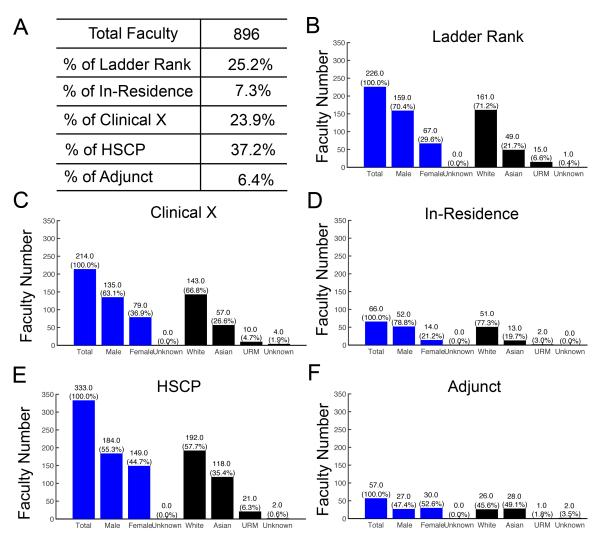
#### Diversity in the academic medicine: It's fundamental to all the missions.

Diversity in academic medicine is of critical importance for a number of reasons including strong evidence linking a lack of diversity among health care providers to major and persistent health disparities [1]. Diversity of perspective has been linked to better solutions for

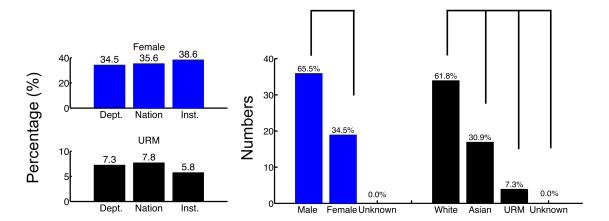
complex problems [2], diverse teams publish higher impact papers [3, 4], and diversity in the health care workforce promotes cultural competence [5-7]. Lack of diversity is not a problem unique to the UC Davis School of Medicine, but the complexity of our system will require a specific and substantial commitment and new approaches to improve diversity and equalize the rate of advancement of underrepresented groups [8, 9].

This report is intended to serve as the indicator of the current state of diversity in the UC Davis SOM. These data compilations include individual Departmental data as of December 20, 2016, School of Medicine data at the same point in time and the National availability workforce data. We look forward to working with you on future recruitments to help you reach your Departmental Diversity goals!

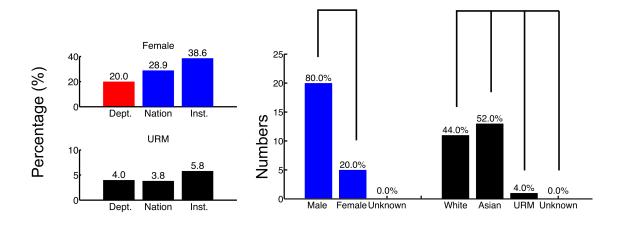
# School of Medicine



## Anesthesiology and Pain Medicine



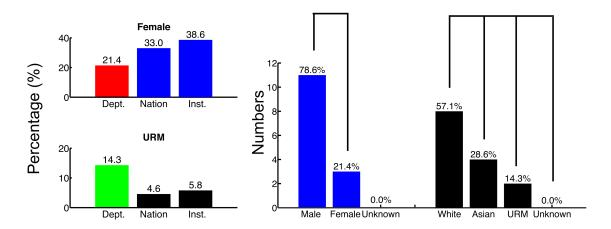
## Biochemistry and Molecular Medicine



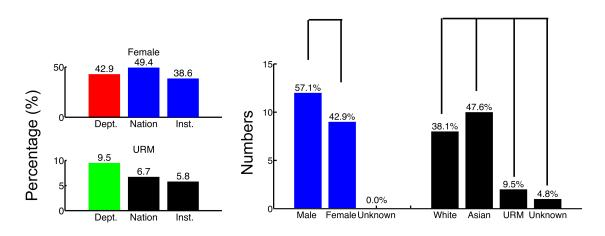
Dept.: Departmental data is from UC Davis School of Medicine

**Nation:** National data is from *U.S. Medical School Faculty, 2015 (table 16)* [10]. <u>URM</u> included American Indian/Alaskan Native, Black or African American, Hispanic, Latino or of Spanish origin, Native Hawaiian or Other Pacific Islander, Multiple Race – Hispanic. (Not included Other Race, Multiple Race – Non-Hispanic and Unknown)

#### Cell Biology and Human Anatomy



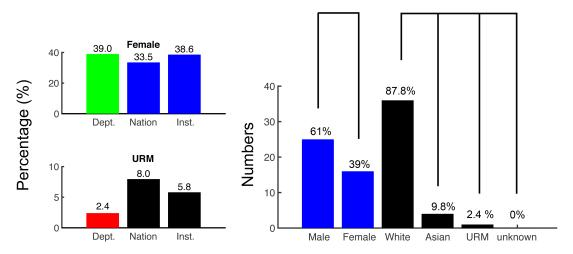
## Dermatology



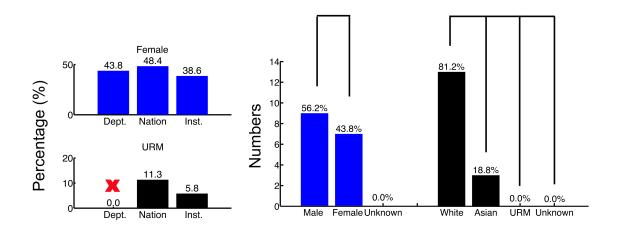
Dept.: Departmental data is from UC Davis School of Medicine

**Nation:** National data is from *U.S. Medical School Faculty, 2015 (table 16)* [10]. <u>URM</u> included American Indian/Alaskan Native, Black or African American, Hispanic, Latino or of Spanish origin, Native Hawaiian or Other Pacific Islander, Multiple Race – Hispanic. (Not included Other Race, Multiple Race – Non-Hispanic and Unknown)

## **Emergency Medicine**



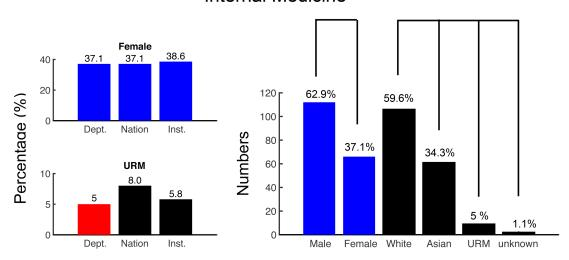
#### Family and Community Medicine



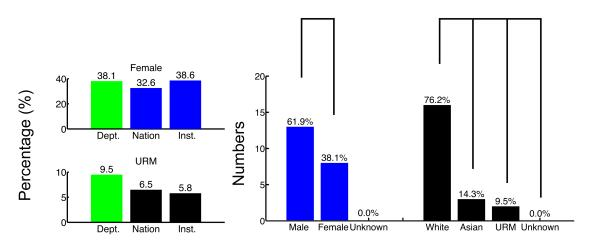
Dept.: Departmental data is from UC Davis School of Medicine

**Nation:** National data is from *U.S. Medical School Faculty, 2015 (table 16)* [10]. <u>URM</u> included American Indian/Alaskan Native, Black or African American, Hispanic, Latino or of Spanish origin, Native Hawaiian or Other Pacific Islander, Multiple Race – Hispanic. (Not included Other Race, Multiple Race – Non-Hispanic and Unknown)

#### **Internal Medicine**



## Medical Microbiology and Immunology



Dept.: Departmental data is from UC Davis School of Medicine

**Nation:** National data is from *U.S. Medical School Faculty, 2015 (table 16)* [10]. <u>URM</u> included American Indian/Alaskan Native, Black or African American, Hispanic, Latino or of Spanish origin, Native Hawaiian or Other Pacific Islander, Multiple Race – Hispanic. (Not included Other Race, Multiple Race – Non-Hispanic and Unknown)

#### Neurology Female 38.6 37.1 30r 32.5 67.5% 62.5% 20 25 Percentage (%) **Numbers** 20 Dept. Nation Inst. 35.0% 15 URM 10 5.8

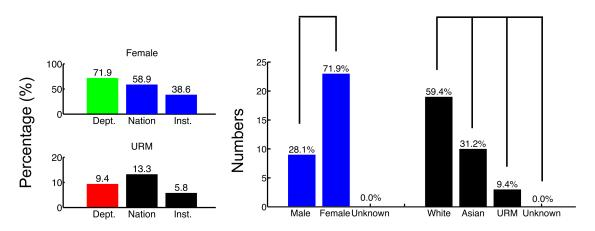
0.0%

White Asian

URM Unknown

Male Female Unknown

## Obstetrics and Gynecology



Dept.: Departmental data is from UC Davis School of Medicine

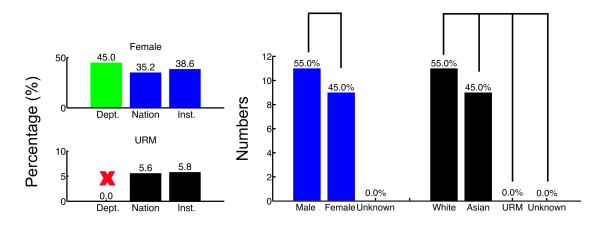
Dept.

Nation

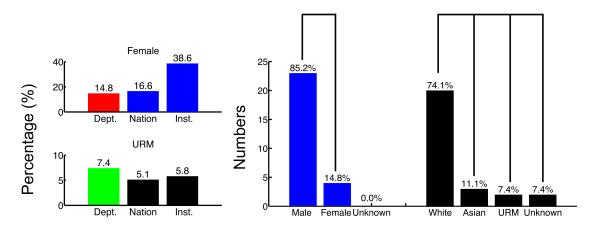
Inst.

Nation: National data is from *U.S. Medical School Faculty, 2015 (table 16)* [10]. <u>URM</u> included American Indian/Alaskan Native, Black or African American, Hispanic, Latino or of Spanish origin, Native Hawaiian or Other Pacific Islander, Multiple Race – Hispanic. (Not included Other Race, Multiple Race – Non-Hispanic and Unknown)

## Ophthalmology and Vision Science



#### Orthopaedic Surgery

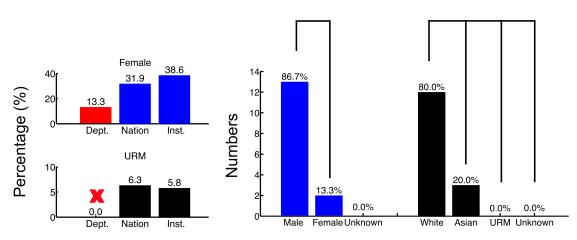


Dept.: Departmental data is from UC Davis School of Medicine

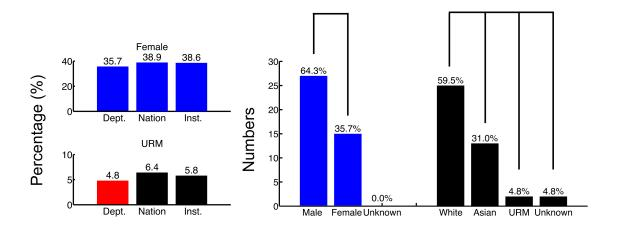
Nation: National data is from *U.S. Medical School Faculty, 2015 (table 16)* [10].

<u>URM</u> included American Indian/Alaskan Native, Black or African American, Hispanic, Latino or of Spanish origin, Native Hawaiian or Other Pacific Islander, Multiple Race – Hispanic. (Not included Other Race, Multiple Race – Non-Hispanic and Unknown)

## Otolaryngology



## Pathology and Laboratory Medicine

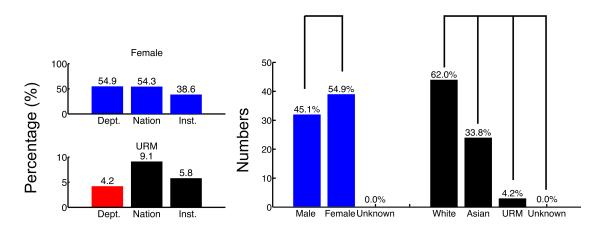


Dept.: Departmental data is from UC Davis School of Medicine

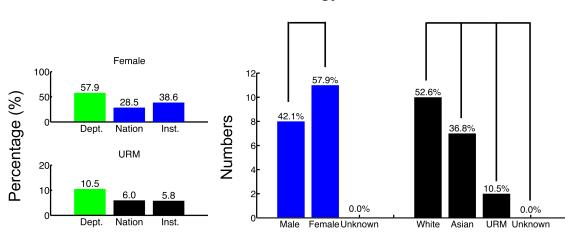
Nation: National data from *U.S. Medical School Faculty, 2015 (table 16)* [10].

<u>URM</u> included American Indian/Alaskan Native, Black or African American, Hispanic, Latino or of Spanish origin, Native Hawaiian or Other Pacific Islander, Multiple Race – Hispanic. (Not included Other Race, Multiple Race – Non-Hispanic and Unknown)

#### **Pediatrics**



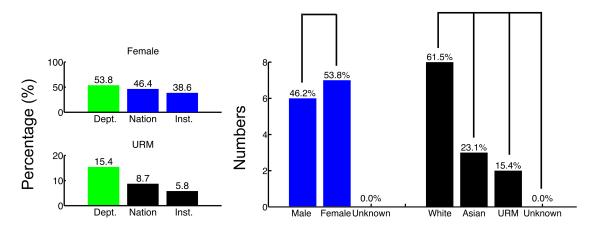
## Pharmacology



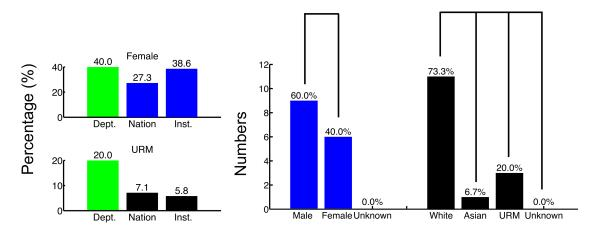
Dept.: Departmental data is from UC Davis School of Medicine

**Nation:** National data is from *U.S. Medical School Faculty, 2015 (table 16)* [10]. <u>URM</u> included American Indian/Alaskan Native, Black or African American, Hispanic, Latino or of Spanish origin, Native Hawaiian or Other Pacific Islander, Multiple Race – Hispanic. (Not included Other Race, Multiple Race – Non-Hispanic and Unknown)

## Physical Medicine and Rehabilitation



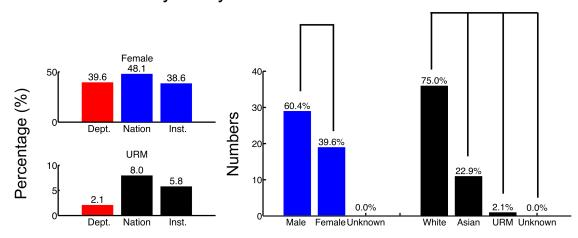
# Physiology and Membrane Biology



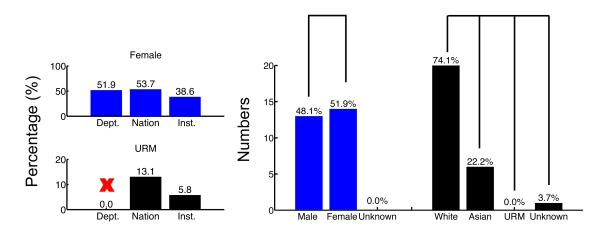
Dept.: Departmental data is from UC Davis School of Medicine

**Nation:** National data is from *U.S. Medical School Faculty, 2015 (table 16)* [10]. <u>URM</u> included American Indian/Alaskan Native, Black or African American, Hispanic, Latino or of Spanish origin, Native Hawaiian or Other Pacific Islander, Multiple Race – Hispanic. (Not included Other Race, Multiple Race – Non-Hispanic and Unknown)

## Psychiatry and Behavioral Science

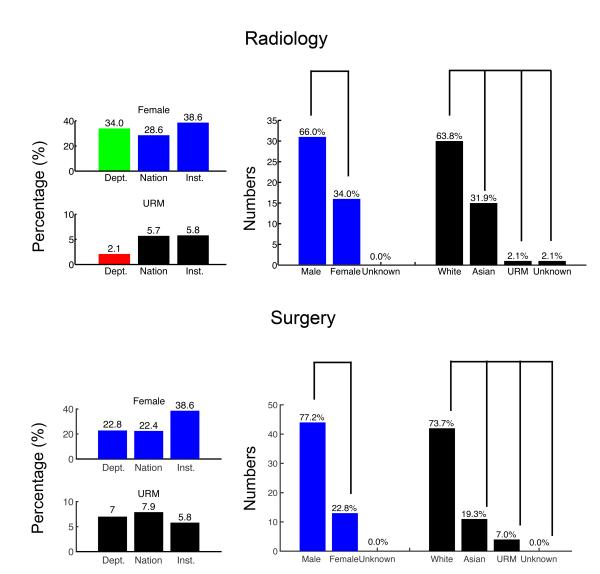


#### **Public Health Sciences**



Dept.: Departmental data is from UC Davis School of Medicine

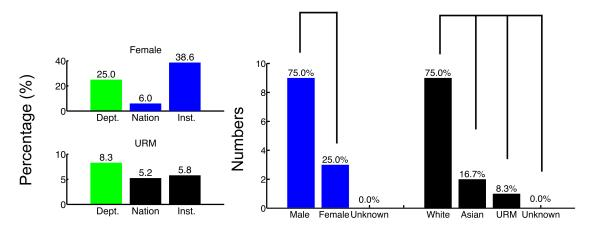
**Nation:** National data is from *U.S. Medical School Faculty, 2015 (table 16)* [10]. <u>URM</u> included American Indian/Alaskan Native, Black or African American, Hispanic, Latino or of Spanish origin, Native Hawaiian or Other Pacific Islander, Multiple Race – Hispanic. (Not included Other Race, Multiple Race – Non-Hispanic and Unknown)



Dept.: Departmental data is from UC Davis School of Medicine

**Nation:** National data is from *U.S. Medical School Faculty, 2015 (table 16)* [10]. <u>URM</u> included American Indian/Alaskan Native, Black or African American, Hispanic, Latino or of Spanish origin, Native Hawaiian or Other Pacific Islander, Multiple Race – Hispanic. (Not included Other Race, Multiple Race – Non-Hispanic and Unknown)

## **Neurological Surgery**

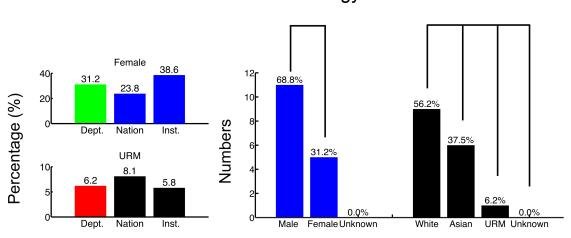


Dept.: Departmental data is from UC Davis School of Medicine

Nation: Female national data is from [11], and URM national data is from [12]

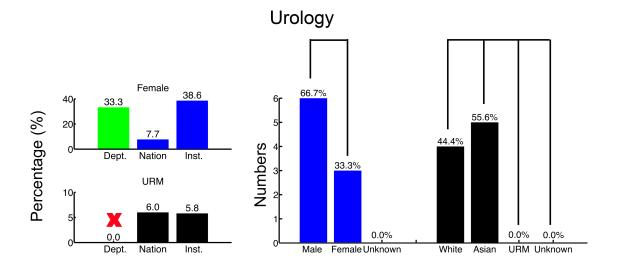
Inst.: Institution data is from whole UC Davis School of Medicine

## **Radiation Oncology**



Dept.: Departmental data is from UC Davis School of Medicine

Nation: National data is from [13].



Dept.: Departmental data is from UC Davis School of Medicine

Nation: National data is from [14] (Data was collected from practicing urologists. Urologists in

residency training were excluded.)

Inst.: Institution data is from whole UC Davis School of Medicine

#### **References:**

- 1. Nivet, M.A., et al., *Diversity in Academic Medicine No. 1 Case for Minority Faculty Development Today.* Mount Sinai Journal of Medicine, 2008. **75**(6): p. 491-498.
- 2. Apfelbaum, E.P., K.W. Phillips, and J.A. Richeson, *Rethinking the Baseline in Diversity Research Should We Be Explaining the Effects of Homogeneity?*Perspectives on Psychological Science, 2014. **9**(3): p. 235-244.
- 3. Kerr, W.R., *Ethnic scientific communities and international technology diffusion*. Review of Economics and Statistics, 2008. **90**(3): p. 518-537.
- 4. Freeman, R.B. and W. Huang, *Strength in diversity*. Nature, 2014. **513**(7518): p. 305-305.
- 5. Leishman, J., *Perspectives of cultural competence in health care.* Nurs Stand, 2004. **19**(11): p. 33-8.
- 6. Betancourt, J.R., J. Corbett, and M.R. Bondaryk, *Addressing disparities and achieving equity: cultural competence, ethics, and health-care transformation.* Chest, 2014. **145**(1): p. 143-148.
- 7. Soule, I., *Cultural competence in health care: an emerging theory.* ANS Adv Nurs Sci, 2014. **37**(1): p. 48-60.

- 8. Fang, D., et al., *Racial and ethnic disparities in faculty promotion in academic medicine.* Jama-Journal of the American Medical Association, 2000. **284**(9): p. 1085-1092.
- 9. Carnes, M., C. Morrissey, and S.E. Geller, *Women's health and women's leadership in*
- academic medicine: hitting the same glass ceiling? J Womens Health (Larchmt), 2008. **17**(9): p. 1453-62.
- 10. *U.S. Medical School Faculty, 2015.* Available from: <a href="https://www.aamc.org/data/facultyroster/reports/453490/usmsf15.html">https://www.aamc.org/data/facultyroster/reports/453490/usmsf15.html</a>.
- 11. Committee, W.W.P., et al., *The future of neurosurgery: a white paper on the recruitment and retention of women in neurosurgery.* J Neurosurg, 2008. **109**(3): p. 378-86.
- 12. Kehua Zhang, et al., *Diversity in the Physician Workforce Facts & Figures 2010*. 2010, Association of American Medical Colleges.
- 13. Chapman, C.H., W.T. Hwang, and C. Deville, *Diversity based on race, ethnicity, and sex, of the US radiation oncology physician workforce.* Int J Radiat Oncol Biol Phys, 2013. **85**(4): p. 912-8.
- 14. The State of the Urology Workforce and Practice in the United States 2015, in American Urological Association. 2015.